

# FONT The Sofa Expert





#### **FACTORY:**

Bugduz Mah. Cankiri Yolu No 123, 06750 Akyurt/Ankara, TURKEY +90 535 496 06 69 / +90 530 443 39 31 export@fontsofa.com

### FONT GLOBAL B.V.

Papendorp Park, Papendorpseweg 100, 3528 BJ Utrecht/ Netherlands

+31 611320294

global@fontsofa.com

www.fontsofa.com

With our global office in the heart of Netherlands and manufacturing facility with 12.000 m<sup>2</sup> in Turkey, Font Sofa serves customers in over 10 different countries all over the world



### Font is "The Sofa Expert" We make modern sofas without sacrificing comfortability for our customers worldwide.

#### Sales (Year Base)

2018: 900.000 Euro

2019: 1.200.000 Euro

2020: 2.000.000 Euro

2021: 2,700.000 Euro

2022: 4.500.000 Euro (expected)

2023: Objective: €10.000.000

#### Workers:

110 Employees

10 Managing Staff

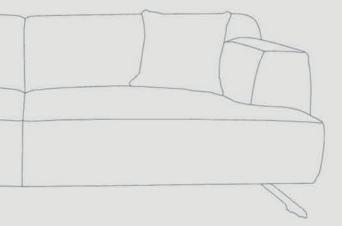
### Capacity:

150 Corner Sofas /per day.

### **POLICIES AND CERTIFICATES**

We all need to rethink and reuse the earth's resources, which means only borrowing them from nature. That is why we ensure that our wood comes from controlled sustainable forestry regions, the use of environmentally friendly lacquers and glues for a healthy climate both outside and inside your home is, of course, another key feature of sustainable furniture production. We are certificated with FSC, OHSAS 18001, ISO14001, ISO10002, ISO9001. Parts of our collection are labelled with TSCA certification. Just as all our textiles bear the OEKO-TEX label. We at Font Sofa work according to United Nations Global Compact 10 guidelines and require our suppliers to do the same. Font Sofa takes social concerns, by which we mean that all the stakeholders and employees are treated with ethical manner. Discrimination, abuse, forced labour and child labour are not accepted.

We are happy to design the products of your wishes.



Font Sofa designs and produces sofas with great interest and enthusiasm with professional craftmanship. Font labeled sofas has delivered high quality and entire satisfaction to customers from all around the world with the industry expertise.

### **Our Global Footprint**



With our global office in the heart of Netherlands and manufacturing facility with 12.000 m² in Turkey, Font Sofa serves customers in over 10 different countries all over the world. In addition to manufacturing our products, we also work on large individual projects.





### The highlights of Font Sofa production:

We are certificated with FSC, OHSAS 18001, ISO14001, ISO10002 and ISO9001.

We at Font Sofa work according to **United Nations Global Compact**10 guidelines.


All our fabric and wooden material cuts are made in **CNC machines** according to **technical drawings**, thus human-induced errors are minimized.

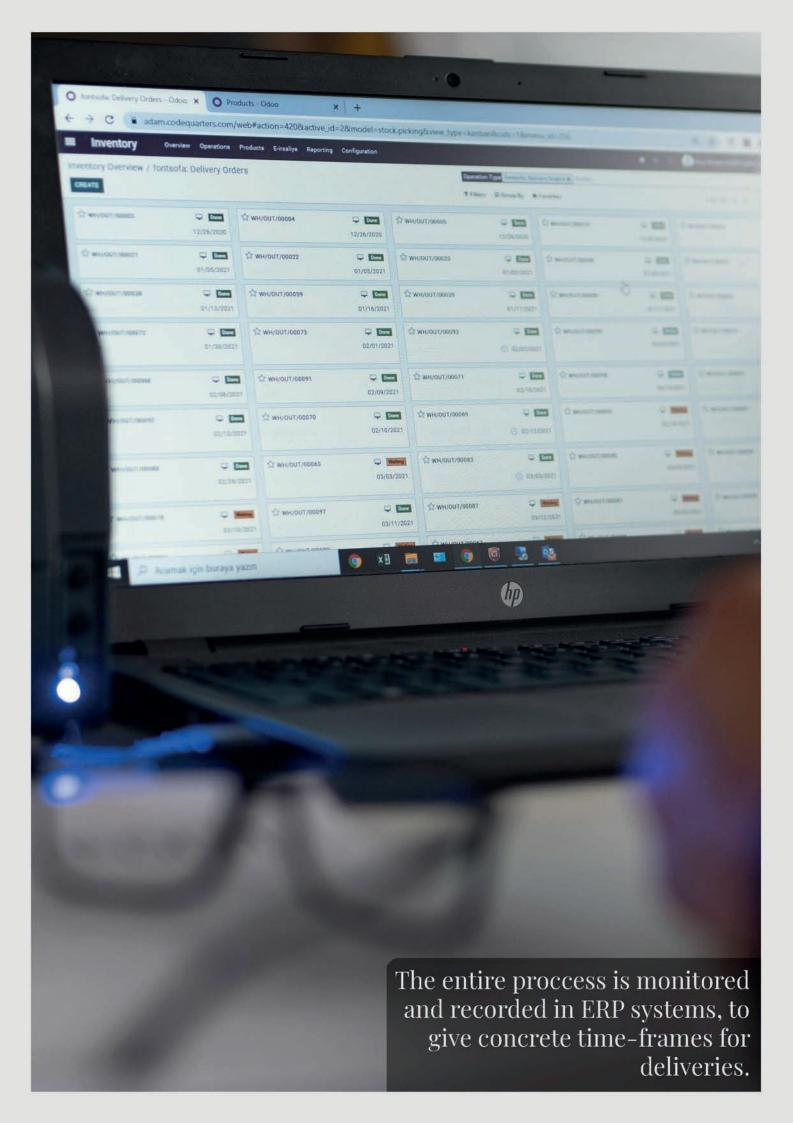
All our upholstering processes are **handcrafted by our expert craftsmen**.

We use CNC cutting machines for wood, fabric and foam and always working **project-based** with technical documentation and an online **ERP System**.

We have a qualified **technical and design team**, so we can also **produce special**, **customized & custom-made sofas** in addition to our standard catalogue.


We use AutoCAD, Sketchup, Alpha Cam, Gemini as design programs.






























































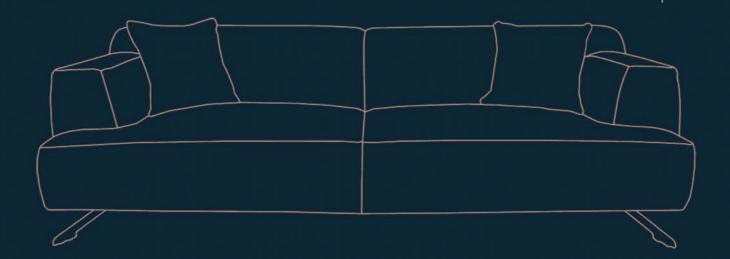












### SOFA COLLECTION





## TİKA

Tika will take your attention with its unusual design with its simple and modern appearance. A sofa with fluid continous line running through the backrest and armrest, embrace sharp design supported with soft round shaped loose cushions. Tika also can be modular assembled to accommodate your own creativity and needs. Its elements are designed to blend in and convey a sense of balance, a timeless serenity.



Upholstery: Fabric, Leather FR (optional)

<u>Frame:</u>

18mm Plywood Elastic Cords Nosag spring(optional)

Demounted Metal Legs: Electrostatic Powder Coated Chrome Plated (optional)

Scating:

Loose cushions

Base: 32 Density Soft Foam Top: Hypersoft Foam Cover: Fiber 6ogr/m2

Backrest:

Loose cuhsions
Fiber ball Chopped foam
Duck Feather (optional)

Accessories:

2 Decorative Cushions

Size:

Armchair: W98 D90 H86 2 Seater: W170 D90 H86 2 Seater Long: W210 D90 H86

3 Seater: W238 D90 II86 Chaise: W270 D90 II86





## APEL

Our oval love seat Apel is a work of art. Its stylishly curved shape provides great visual appeal without sacrificing the desired comfort. Apel is great for resting, reading or doing anything that relaxes you. It will bring style and glamour to your home.





<u>Upholstery:</u> Fabric FR (optional)

Frame: 18mm Plywood Nosag spring

Seating:
Base: Felt
Top: 30 Density Soft Foam
Hypersoft Foam
Cover: Fiber 60gr/m2

Backrest: Felt+Hypersoft Foam Duck Feather (optional)

<u>Size:</u> W133 D96 H86



## BABA

Softness, technology and design are the key features of the Baba reclining chair. The reassuring wrap-around shape give a visual impression of comfort, confirmed by the amazing softness of the padding. Rocking, Swivel and Lift are some options offered.



FR (optional)

#### Frame:

18mm Plywood Metal Frame Mechanism Nosag spring

#### Seating:

Base: 32 Density Soft Foam Top: Hypersoft Foam Cover: Fiber 6ogr/m2

#### Backrest:

Fiber ball+Choped Soft Foam Duck Feather (optional)

#### Size:

Armchair: W98 D98 H103

Options:

Rocking Swivel

Lift

Automatic Manuel



### BEAN SOFA

Bean Sofa has a special character with its fun appearance and unequal structure. It has no hard edges; all surfaces from front to back are soft to the touch. Its back gracefully curves into sloping and curved arms, and the unconventional seating gives the piece a truly dynamic feel. This design will bring style and fun to your home.



<u>Upholstery:</u> Fabric, Leather FR (optional)

Frame: 18 mm Plywood Elastic cords (Three colors-70%)

Seating: Base: Felt

Top: 30 Density Soft Foam Cover: Fiber 60gr/m2

Backrest: 22 density soft soam Hypersoft Foam

<u>Size:</u> W180 D106 H85







### BERTE

Berte distinguishes itself in virtue of its extreme versatility. It presents a cushion back for a comfortable and customisable look. Clean-cut lines and generous proportions make it suitable for all furnishing style. Comfort and linearity blissfully converge, embracing everyday moments of conviviality and well-being.



<u>Upholstery:</u> Fabric, Leather FR (optional)

Frame: 18mm Plywood Elastic Cords Nosag spring(optional)

Demounted Metal Legs: Electrostatic Powder Coated Chrome Plated (optional)

Demounted Wooden Legs: Hard Beech Wood Color: Walnıt, Wenge, Naturel, Black

Seating:

Base: 32 Density Soft Foam Top: Hypersoft Foam Cover: Fiber 60gr/m2

Backrest: Loose cuhsions Fiber ball+Choped Soft Foam Duck Feather (optional)

Accessories:
2 Decorative Cushions

Size:

2 Seater: W180 D95 H84 3 Seater: W225 D95 H84 Chaise: W270 D95 H84 Stool: W65 D45 H42





### BOBO

Bobo is a voluminous and comfortable corner sofa that does not compromise on its stylish architectural physique. Its timeless design provides superior comfort with tufted seats. It has a design crafted to please the emotion and embody the idea of comfort.







### BOBO ARMCHAIR

A small armchair with a big personality, Bobo Armchair is casual and chic. The organic, unbroken lines of the design provide a casual-soft look while bringing a dynamic atmosphere to your home. It can easily find its place in any room. Bobo Armchair just waiting to give you a hug.



Frame: 18 mm Plywood Nosag spring

Seating: Base: Felt Top: 30 Density Soft Foam

25 Density Hypersoft Foam Cover: Fiber 60gr/m2

Backrest: 25 density Hypersoft soam Fiber 6ogr/m2

Size: W90 D77,6 H69







Cara offers the exquisite feeling of luxurious lightness and superlative comfort. The elegant composition of super-soft cushions, fine covered framework and graceful feet appears to float in the room. Whether as a single or a sectional sofa, Cara can be perfectly adapted with a range of design options to fit personal preferences and has been designed to accommodate flexible living.



<u>Frame:</u> 18mm Plywood Elastic Cords Nosag spring(optional)

Demounted Metal Legs: Electrostatic Powder Coated Chrome Plated (optional) Seating:

Base: 32 Density Soft Foam Top: Hypersoft Foam Cover: Fiber 60gr/m2

Backrest: Hypersoft Foam

Accessories: 6 Decorative Cushions

Size:

2 Seater: W182 D97 H82 3 Seater: W230 D97 H82 Chaise: W320 D97 H82



## DANTE

Dante is a modern square design with softened edges. It has simple lines, a clean profile, and low slung. Dante's relaxed vibe comfortably elevates the living spaces lar or small. It's a sophisticated piece ready to be lived on, a perfect choice for a modern living space.



Frame: 18 mm Plywood Nosag spring Elastic cords (Three colors-70%)

Seating:
Base: Felt
Top: 30 Density Soft Foam
Hypersoft Foam
Cover: Fiber 60gr/m2

Backrest: 22 density soft soam Fiber 6ogr/m2

<u>Size:</u> Corner: W<sub>34</sub>0 D<sub>155</sub>/<sub>79</sub> H<sub>75</sub>







# GARLAND

Garland Sofabed with Chaise Longue is the perfect combination of technology, performance and tailoring details: the innovative technology provides an extremely high comfort and the modern details give this sofabed a touch of exclusive elegance. The sofa bed with two options-L Sofa and U Sofa-can satisfy even the most demanding requests for comfort.







# ICON

The soft design, subtle details and curved shape make it look beautiful from every angle. The organic design of Icon Armchair is expressed in a beautifully crafted design that will work as an iconic piece in your living room.



Frame: Hard Beech Wood Elastic Cords Nosag spring(optional)

Demounted Wooden Legs: Hard Beech Wood Color: Walnıt, Wenge, Naturel, Black

Seating: Loose Cushion 32 Density Soft Foam Cover: Fiber 60gr/m2

Backrest: Hypersoft Foam Cover: Fiber 6ogr/m2

Size: Armchair: W85 D89 H84





### **KETS**

Kets sofa featuring formal lines, pure and geometric, whose extreme simplicity combines comfort, versatility, and impeccable elegance. Its clean-cut and inviting volumes bespeak flexibility and ease of use, and are expressed in an ample array of elements, thanks to its emphasis on quality of life and on spaces dedicated to relaxation and social interaction.



<u>Frame:</u> 18mm Plywood Elastic Cords Nosag spring(optional)

Wooden Legs: Hard Beech Wood Color: Walnit, Wenge, Naturel, Black Seating:

Base: 32 Density Soft Foam Top: Hypersoft Foam Cover: Fiber 60gr/m2

Backrest: Hypersoft Foam

Accessories:

4 Decorative Cushions

Size:

2 Seater: W180 D90 H75 3 Seater: W232 D90 H75



## LUNA

Luna sofa offers multiple variations: armchair, two seater, three seater and four seater; modular seating, asymmetrical, usable individually or matched to create a wide variety of configurations. Metal frame legs with wood structure inside makes Luna sofa more durable and strong.



Frame: 18mm Plywood Elastic Cords Nosag spring(optional)

Metal Legs: Electrostatic Powder Coated Chrome(optional)

Seating:
Base: 32 Density Soft Foam
Top: Hypersoft Foam
Cover: Fiber 6ogr/m2

Accessories: 2 Decorative Cushions

Size: Armchair: W88 D82 H75 2 Seater: W160 D82 H75 3 Seater: W220 D82 H75 4 Seater: W240 D82 H75 Chaise: W240 D82 H75







#### LIFT CHAIR

Relax and take comfort with our reclining Lift Chair. The chair features an all-electric steel lift system that operates in three positions through the simple use of the included remote. The chaise pad promises comfort with a channeled back, this reclining lift chair delivers everything you need to feel comfortable at home. A pocket on both sides of the chair offers a convenient function, perfect for storing remotes and newspapers.





#### **MARIA**

Maria, with its generous dimensions, is the symbol of a particular way of interpreting life and the living spaces. The soft look is magnified by the fiber padding highlighting its softness. The low feet reinforce the idea of an extremely comfortable, inviting and enveloping seating system, perfect for moments spent relaxing alone or with company.



Frame:

18mm Plywood Elastic Cords Nosag spring(optional)

<u>Demounted Metal Legs:</u> Electrostatic Powder Coated Chrome Plated (optional)

Seating:

Base: 32 Density Soft Foam Top: Hypersoft Foam Cover: Fiber 60gr/m2

Backrest: Hypersoft Foam

Accessories: 2 Decorative Cushions

Size:

3 Seater: W228 D87 H72 Chaise: W293 D87 H72







#### **MERU**

Meru sofa ensures the comfort experience is on-going. The soft cushions encased in sewn channels always keep their shape while the non-slip fabric and zips, which attach the cushions to the backrest, ensure the spacious seats always look impeccable. The architectural concept of Meru sofa is also strengthened by the design of the base: hard beech wood, veneer finish.



Frame: 18mm Plywood Elastic Cords Nosag spring(optional)

Demounted Wooden Legs: Hard Beech Wood Color: Walnit, Wenge, Naturel, Black

Seating: Loose Cushions 32 Density Soft Foam Top: Hypersoft Foam Cover: Fiber 60gr/m2

Backrest: Loose cuhsions Fiber ball+Choped Soft Foam Duck Feather (optional)

Accessories: 2 Decorative Cushions

Size: Armchair: W95 D95 H86 2 Seater: W180 D95 H86 3 Seater: W225 D95 H86





# NODUS

Nodus offers a unique look with its design and inviting with its extra comfortable foam construction. Wooden thick arm design, inspired by alcatras, gives the sofa solid look. Overround base of the sofa integrates into rectangular arms. Nodus sofa is available for indoor and outdoor usage as well as a nice option for hotels and lobbies.



Frame: 18mm Plywood Elastic Cords Nosag spring(optional)

Demountable Wooden Armrest: Iroko (As seen) Walnut Oak Spruce

Seating:

Base: 32 Density Soft Foam Top: Hypersoft Foam Cover: Fiber 60gr/m2

Backrest: Hypersoft Foam Cover: Fiber 60gr/m2

Size: Armchair: W80 D88 H74 Three seater: W226 D88 H74 Corner: W242 D242 H74







### PATHE

Contemporary and simple with rigorous and elegant shapes, the Pathe sofa is very liveable. The frame, supported by minimal, veneered wooden feet, features a small size seat shell. The soft backrest and armrest cushions offer a great seat comfort and enhance the pleasure of a relaxing break, on the comfortable and cozy cushions.



Frame: 18mm Plywood Elastic Cords Nosag spring(optional)

<u>Demounted Wooden Legs:</u> Hard Beech Wood Color: Walnut, Wenge, Naturel, Black

Loose cushions Base: 32 Density Soft Foam Top: Hypersoft Foam Cover: Fiber 60gr/m2

Seating:

Backrest: Loose cuhsions Fiber ball+Chopped foam Duck Feather (optional)

Accessories: 2 Decorative Cushions

Size: Armchair: W82 D82 H80 2 Seater: W151 D82 H80 3 Seater: W222 D82 H80 Chaise: W222 D82 H80





### **PAPI**

Papi's cubic look is perfectly accentuated by exclusive details. With its modular choice, this sofa is a dream to sit on. Cozy and restful seats can be placed next to each other in a geometrical configuration. With plenty of room for the entire family, this corner sofa will be the hero of your living room.







#### RUBY

Ruby will add a sense of softness to your living room and create a welcoming atmosphere. You won't be sorry for choosing this comfortable chaise lounge sofa. Seasons pass and trends come and go, but the modern elegance of the Ruby is timeless. With plenty of room for the entire family, this corner sofa will be the hero of your living room. The open end will create a dynamic, welcoming atmosphere.



Frame: 18mm Plywood Elastic Cords

Demounted Metal Legs: Electrostatic Powder Coated Chrome Plated (optional)

Seating: 32 Density Soft Foam Fiber 60gr/m2

Backrest: Loose cushions Fiber ball+Chopped foam Duck Feather (optional)

Accessories: 2 Decorative Cushions

<u>Size:</u> Corner: W267 D89/168 H50







#### STARK

With light seat depths, lounge-like upholstery, abundant style, Stark encourages relaxed communication with its versatile, international flair. Available as armchair, two seater and three seater sofa with arm and back structures, it impresses the eye with its lightness and dimensions. The carefully thought-out feel-good concept ensures enormous flexibility even at the layout planning stage.





## SWAN

SWAN has a unique design combining elements new and old to create a beautiful piece of furniture. Exuded mid-century modern finesse, enhances your living space with its softback cushions, matching round bolsters, and tufted seat details. Sharp, precise lines meet sweeping curves. This sofa will give an elegant touch to your space.





### WING

Contemporary, with a strong architectural appeal and pure lines reminiscent of the Mid-Century Scandinavian spirit, Wing sofa sports an exquisite aesthetic and design that instantly catch the eye. The clever combination of fine materials and sophisticated details adds a hint of couture to its design.







# MOSS

Moss was inspired by the precise need to create a series of formal proposals with a relaxed feel, for moments of socialising and conversation in a harmonious, relaxed setting. Structural details like the embracing shape of the curved sofas makes it possible to bring people together in a fresh, relaxed and unusual way. This extrovert approach is also embodied by the armchairs, intended as items to be arranged freely.





### HIM

Combining classical aesthetics and modernity, this HIM sofa is the friend of large living spaces. The classic corner sofa silhouette becomes indispensable when combined with the comfort and width of the HIM sofa. We love the large and comfortable back cushions and ample seating. That's why the HIM sofa looks clean and tidy even if it's big.



<u>Upholstery:</u> Fabric, Leather FR (optional)

Frame: 18mm Plywood Elastic Cords Nosag spring

Demounted Wooden Legs: Hard Beech Wood

Seating:

Base: 32 Density Soft Foam Top: Hypersoft Foam Cover: Fiber 60gr/m2

Backrest:

Loose Cushions Fiber Ball + Chopped Foam Duck Feather (Optional)

Accessories: 2 Decorative Cushions

Size:

L Sofa: W272 D92 H86








# MIAMI

Meet with Miami, we assure you it is as comfortable as it looks. With large modules, a low base, and an array of loose pillows this classic sofa brings a laid-back expression to your living room. This corner sofa will be the hero of your living room. The open end will create a dynamic, welcoming atmosphere - a true blessing for the integrated areas of open-plan living.











# SOLEM

Solem chair has compact dimensions, inovative line and has include modern production technology. Solid beech wood legs. The chair seat is beech plywood and bent beech plywood backrest ensures comfort.

Chair has got fabric and wood colour configuration. Upholstery foam and fabric has got World standart and it has got a worldwide certificate of paint.



Height: 80 cm

Width: 50 cm

Depth: 52 cm

## **Fabric Required**

Upholstered product





# ODI







Height: 87 cm Width: 50 cm Depth: 54 cm

### **Fabric Required**

Upholstered product

# **EFTE**

Efte chair has compact dimensions, inovative line and has include modern production technology. Solid beech wood legs. The chair seat is beech plywood and bent beech plywood backrest ensures comfort.

Chair has got fabric and wood colour configuration. Upholstery foam and fabric has got World standart and it has got a worldwide certificate of paint.

An extremely comfortable Efte chair has got human lines harmony. Efte chair reflects the joy and warmth of life.









Height: 80 cm Width: 50 cm

Depth: 55 cm

**Fabric Required** 

Upholstered product







Height: 86 cm

Width: 50 cm

Depth: 50 cm

#### **Fabric Required**

Upholstered product



Rem chair has compact dimensions, inovative line and has include modern production technology. Solid beech wood legs. The chair seat is beech plywood and bent beech plywood backrest ensures comfort.

Chair has got fabric and wood colour configuration.

Upholstery foam and fabric has got World standart and it has got a worldwide certificate of paint.

An extremely comfortable *Rem* chair has got human lines harmony. Rem chair reflects the joy and warmth of life.

Height: 82 cm

Width: 53 cm

Depth: 50 cm

### **Fabric Required**

Upholstered product





# REM QUILTED

Rem quilted chair has compact dimensions, inovative line and has include modern production technology. Solid beech wood legs. The chair seat is beech plywood and bent beech plywood backrest ensures comfort.

Chair has got fabric and wood colour configuration. Upholstery foam and fabric has got World standart and it has got a worldwide certificate of paint.

An extremely comfortable Rem quilted chair has got human lines harmony.

Rem quilted chair reflects the joy and warmth of life.



Height: 82 cm

Width: 53 cm

Depth: 50 cm

## **Fabric Required**

Upholstered product













Height: 85 cm

Width: 48 cm

Depth: 54 cm

## **Fabric Required**

Upholstered product

## **DUEN VENEER**





Height: 92 cm

Width: 50 cm

Depth: 52 cm

## Fabric Required

Upholstered product







Height: 92 cm

Width: 50 cm

Depth: 52 cm

#### **Fabric Required**

Upholstered product



## **ONDO**

Ondo chair has compact dimensions, inovative line and has include modern production technology. Solid beech wood legs. The chair seat is beech plywood and bent beech plywood backrest ensures comfort.

Chair has got fabric and wood colour configuration. Upholstery foam and fabric has got World standart and it has got a worldwide certificate of paint.







# ROSSA

Mix chair has compact dimensions, inovative line and has include modern production technology. Solid beech wood legs. The chair seat is beech plywood and bent beech plywood backrest ensures comfort.

Chair has got fabric and wood colour configuration. Upholstery foam and fabric has got World standart and it has got a worldwide certificate of paint.

An extremely comfortable Rossa chair has got human lines harmony. Rossa chair reflects the joy and warmth of life.







## **RUVIAN**

Ruvian chair has compact dimension, innovative line and has include modern production technology. Solid beech wood legs. The chair seat is beech plywood and the bent beech plywood backrest ensures comfort.

The chair has got fabric and wood color configuration. Upholstery foam and fabric has got World Standard and it has got a worldwide certificate of paint.

An extremely comfortable Ruvian chair has got human lines harmony. Ruvian chair reflects the joy and warmth of life.





Height: 58 cm

Width: 60 cm

Depth: 78 cm

#### **Fabric Required**

Upholstered product





# NAYA

Naya chair has compact dimension, inovative line and has include modern production technology. This chair is made of walnut wood, there are also chestnut and oak options.

Chair has got fabric and wood colour configuration. Upholstery foam and fabric has got World standart and it has got a worldwide certificate of paint.

An extremely comfortable Naya chair has got human lines harmony. Naya chair reflects the joy and warmth of life.





Height: 75 cm

Width: 60 cm

Depth: 50 cm

### **Fabric Required**

Upholstered product





# **DAISY**

Daisy chair has compact dimension, inovative line and has include modern production technology. This chair is made of walnut wood, there are also chestnut and oak options.

Chair has got fabric and wood colour configuration. Upholstery foam and fabric has got World standart and it has got a worldwide certificate of paint.

An extremely comfortable Daisy chair has got human lines harmony. Its quilted back is its most important detail. The curved back of the Daisy chair supports you and give you comfort.



Height: 80 cm

Width: 55 cm

Depth: 61 cm

## **Fabric Required**

Upholstered product







#### **FACTORY:**

Bugduz Mah. Cankiri Yolu No 123, 06750 Akyurt/Ankara, TURKEY +90 535 496 06 69 / +90 530 443 39 31

export@fontsofa.com

#### FONT GLOBAL B.V.

Papendorp Park, Papendorpseweg 100, 3528 BJ Utrecht/ Netherlands

+31 611320294

global@fontsofa.com

www.fontsofa.com